Preparation and Characterization of Co(II), Ni(II) and Cu(II) ions Binuclear Complexes with Macrocyclic Schiff Base Derived from Acidhydrazide and α-Hydroxy Ketone

Tamather H. Mahmood

Esiraa A.Hassan Luma A.Mubark



Open Access

University of Mosul-College of science.

ARTICLE INFO

Received: 20 / 11 /2012 Accepted: 21 / 11 /2012 Available online: 16/2/2014 DOI: 10.37652/juaps.2013.84990 **Keywords:** Co(II), Ni(II) and Cu(II) , Binuclear Complexes , Macrocyclic Schiff Base , Acidhydrazide , α-Hydroxy Ketone.

ABSTRACT

The homogenous binuclear complexes of marcocyclic Schiff base ligand obtained from [2+2] condensation reaction between benzion and α - aminobenzoylhydrazide in presence of the metal salt , in neutral and alkaline media . The complexes were characterized by quantitive determination of the metal and chloride content , molar conductance , spectral and magnetic susceptibility measurement . The different studies revealed that the prepared complexes possess the following formulae [LH₄M₂X₂]and K₂[LM₂X₂]in neutral and alkaline medium respectively (where LH₄ = macrocyclic Schiff base ligand , M⁺²=Co,Ni ,Cu; X⁻=NO₃,Cl). The complexes of neutral medium are non-electrolytes , six coordinat , while alkaline medium complexes are electrolytes of 2:1 ratio and four coordinate.

Introduction:

The chemistry of macrocyclic ligands and their complexes has recived extensive attraction towards inorganic and bioinorganic chemists .Since the cyclic arrangement of large number of donor atoms and the flexibility of these ligands make them good host for ions^[1] . Consequently they could be used in supramolecular chemistry to mimic some biological molecules like metalloenzymes^[2] . In addion to their antifungal ,antibacterial,antioxidant and antimicrobial activities^[3-6] .Some macrocycles show high selectivity towards certain

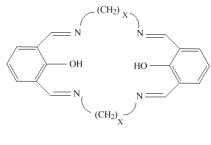
cations like Ag (I), Cu(II) and Cr(III)^[7,8] so they could be used as extracting agents in analytical chemistry .The macrocyclic Schiff base complexes usually synthesized by template condensation reaction between the ligand constituents in the presence of metal salt as templating agent ^[1,9], otherwise the ligand is polymerized or decomposed^[10].

Therfore certain techniques must be preformed in order to obtaine metal free macrocyclic Schiff base^[11,12]. Binuclear macrocylces had been investigated as early as Robson type macrocyles (1) ,which containing two bridging phenol groups ^[10].Such ligands have been widely used to synthesize homo-and hetro-dinuclear complexes^[13]. So they become of high interest as mimic model for the active sites of metalloenzymes and playing significant role in industrial catalyst design. In another point of view Gao et al have been developed Robson type macrocycles by using different diamines to obtain mononuclear, binuclear and trinuclear complexes, depending on metal:ligand ratio ,type of templating metal and type of condensation, and metal free macrocycles also obtained [14] . Another type of binuclear complexes(2) have been synthesized through template condensation between benzil and 0phenylenediamine in the presence of 3,3 – diaminobenzidine and respective metal salt ^[6].Binuclear macrocycle containing metal-metal bond(3) was achived by Ilhan^[15].

In the present work we try to synthesize homobinuclear macrocycles by (2+2) condensation between benzione and o-aminobenzoylhydrazied in the presence

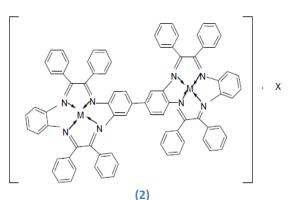
^{*} Corresponding author at: University of Mosul-College of science. E-mail address:

of Co(II) ,Ni(II) and Cu(II) salts ,both in neutral and basic medium.

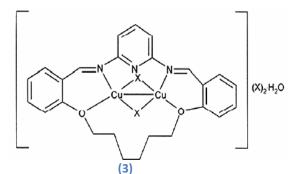


(1)

Robson type macrocycles containing two bridging phenol groups, x=1,2,3



Schiff base macrocycles containing 3, 3- diaminobenzidine molecule as bridging group M= Ni+2, Cu+2, VO+2; X= ClO4-



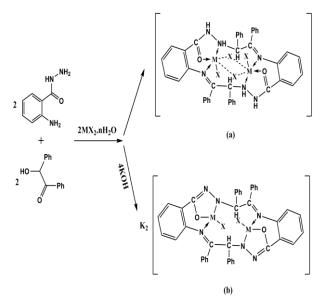
Mcrocycle complex with metal-metal bond and x anions bridging groups X=ClO4-

Experimental

Materials and Methods :

All chemical used were reagent grade from B.D.H or Fluka chemical compaines, used as supplied.Melting points were determined by using Electrothermal 9300 appratus . Molar conductance was carried out for 10^{-3} M solutions in DMF at room temperature using an electric

conductivity measuring device consort c832.Magnetic susceptibility measurements were preformed on Burker BM6 instrument at room temperature by Farady method .The infrared spectra were recorded in the range 4000-400 cm⁻¹on Tensor Brucker FT-IR 27 spectrophotometer. The electronic spectra were recorded on Shimadzu UV-1650 CP- spectrophotometer for 10⁻³ M solution of the complexes in DMF at room temperature using 1cm cell .Metal content of the complexes were determined spectrophotometrically by Shimadzu AA670 atomic absorption spectrophotometer, after decomposition with concentrated nitric acid .The chloride contents were determined by Volhard method after decomposition with concenterated sulfuric acid to avoid oxidation of the chloride to chlorine gas.



 $\begin{array}{l} \mbox{Schem 1}: \mbox{Formation of binuclear complexes in :} \\ (a): \mbox{Neutral medium complexes } M = Co^{+2} \ , Ni^{+2} \ , \\ Cu^{+2} \ , X = NO_3^{-1} \ , CI^{-1} \ . \\ (b): \mbox{Basic medium complexes } M = Co^{+2} \ , Ni^{+2} \ , \\ Cu^{+2} \ , X = CI^{-1} \end{array}$

Preparation of anthranloyl acid hydrazide: -

This was prepared by the reaction of methylanthranlate with hydrazine in absolute ethanol by the general procedure reported in literature for the preparation of acid hyrazides .^[16]

Preparation of [LH₄M₂X₂] Metal complexes: -

The complexes were prepared using template method by condensing benzione with anthranoyl acid hydrazide in the presences of metal salts as following: To hot stiring methanolic solution (20 ml) of benzion (0.002 mole , 0.424 g) , an ethanolic solution of metal salts (0.002 mole) of $[0.474 \text{ g}, \text{CoCl}_2 \cdot 6\text{H}_2\text{O};$ 0.474 g ,NiCl₂ · 6H₂O ; 0.484 g , CuCl₂ · 6H₂O ; 0.582 ,Co(NO₃)₂ · 6H₂O ; 0.582 g , Ni(NO₃)₂ · 6H₂O and 0.484g , Cu(NO₃)₂ · 3H₂O] which dissolved in a minimum quantity of ethanol (~ 20 ml) were added . The resulting mixture was refluxed for several minutes. Then methanolic solution (20 ml) of (0.002 mole, 0.32 g)of anthranoyl acid hydrazid was added. The mixture was refluxed for 2 – 3 hours , after that it was cooled down . The precepitated complexes were filtered off, washed with cold ethanol (5 ml) then with ether and dried at $40 - 50 \text{ c}^{\circ}$.

Preparation of K₂ [M₂L X₂] Metal complexes : -

The same procedure mentioned above preformed by using only metal chlorides salt solution and (0.004 mole, 0.224 g) of KOH was added to a hot ethanolic solution of benzion . Then the addition of other constituents were completed . The reaction mixture allowed to reflux for 15 minutes. Then cooled. The precepitated complexes were filtered off washed with cold ethanol (5 ml) then with ether (5 ml) and dried at 40 -50 c° .

Results and Discussion

Metal free macrocyclic Schiff base ligand cannt obtained by direct reaction between benzione and the diamine this leads to the decomposition of the product . So the reaction proceeds between ligand consitutents in the presence of metal salt uning 1:1:1 molar ratio of benzione , diamine and metal salt respectively . Template condensation of the type [2+2] is expected to occure . Binuclear complexes of 16-membered polydentatemacrocyclic ligand [2,3,10,11-tetraphenly-1,4,5,9,12,13 –hexadecane 6,1 –dione] were obtained in neutral and basic medium (Scheme 1) . The formulation of the complexes were confirmed by analytical data (Table1) .

The molar conductance of 10^{-3} M, in DMF for neutral medium complexes (1-6) show small values in the range ohm⁻¹ cm² mol⁻¹, indicating that the complexes are non-electrolytes.

On the other hand basic medium produce complexes of the type K_2 [ML] indicating the

deprotonation of the tetrabasic ligand due enolisation (Schem $1_{(b)}$), since acid hydrazides undergo keto-enol tutamerism⁽¹⁷⁾.

All the prepared complexes are stable to air and moisture have good storage properties. They are soluble in DMF alcohol and insoluble in ether.

Infrared spectra:

The most important vibrational bands of the complexes are given in Table2 . The spectra of all complexes exhibit vibrational modes at 1606-1628 , 933-976 and 1540-1568 cm⁻¹ due to ν (C=N), ν (N-N) and ν (C=C) stretches.^(17-19,9)

Nuetral medium complexes (1-6) show strong bands at 1660-1674 cm⁻¹ and medium bands at 3211-3240 cm⁻¹ which are ascribed to v(C=O) and v(N-H) groups respectively^[19], while such bands are missing in the spectra of basic medium complexes (7-9).

These complexes (7-9) show new bands between 1034-1045 cm⁻¹ related to v(C-O) band after deprotonation of enolic group and coordination with the metal ^[20].

The I.R spectra of nitrato complexes (2,4,6) show two types of coordinated nitrate ions. A strong absorption bands at 1491-1493 cm⁻¹and medium sharp bands at 808-822 cm⁻¹ are related to the bidentate bridging NO₃⁻ groups . The strong bands at 1392-1458 cm⁻¹ are due to the monodentate coordinated nitrate ions ²¹.

The coordinated chloride ions cannot detected since they occurred out of scale of the instrument used.

Silver nitrate test indicate the absence of any uncoordinated Cl^{-} ions.

The I.R spectra of all complexes exhibit medium or weak absorptions at 480-519 cm⁻¹ related to coordination of carbonyl or the deprotonated enolic oxygen atoms with the metal 17 .

Another bands between $418-440 \text{ cm}^{-1}$ due to the coordination of the metal ions with azomethine nitrogen and amino or amido nitrogen atoms^[18].

Magnetic properties and Electronic Spectra

The effective magnetic moments measured at room temperature(Table3).

All the prepared complexes show M_{eff} values that expected for three , two and one unpaired electron for

Co(II), Ni(II) and Cu(II) complexes in both neutral and basic medium, which are smaller than spin only value for each metal ion. this was attributed to the binuclear dimeric structure as observed for similar complexes due to antiferromagnetic interaction of the moments on adjacent metal

atoms .[10,22]

The electronic spectra of the complexes were preformed in DMF and the resulting data are given in Table(3). All neutral medium complexes (1-6) show an absorption maxima at 31847-30769 cm⁻¹ due to $\Pi \rightarrow \Pi^*$ transition of aromatic rings and another absorption between 29761-28571 cm⁻¹ due to $n \rightarrow \Pi^*$ transitions of -C=O and -C=N chromophoric groups. Also an intense absorptions at the region 26738-22935cm⁻¹ were observed in the spectra of all of the complexes were assigned to charge transfer transitions.

The electronic spectra of Co(II) complexes (1&2) show absorption bands at 18518 and 18181cm⁻¹ respectively which are assigned to the ${}^{4}T_{1}g(F) \rightarrow {}^{4}A_{2}g(P)$ (υ_{3}) transition , while υ_{2} and υ_{1} that related to ${}^{4}T_{1}g(F) \rightarrow {}^{4}T_{2}g(F)$ and ${}^{4}T_{1}g(F) \rightarrow {}^{4}A_{2}g(F)$ transitions respectively are not observed . Because υ_{1} may be outside the range of the instrument used, while υ_{2} is too weak since it requires two electronic transitions.²³

On the other hand the electronic spectra of Co(II) complex(7) show intense absorption at 15384 cm⁻¹ which is characteristic of the tetrahedral Co(II) complexes^[24,25] and assigned to ${}^{4}A_{2}(F) \rightarrow {}^{4}T_{1}(P)$ (v₃), since v₁ and v₂ bands cannot be observed , since their positions are below the limit of our instrument .

This geometry is confirmed by magnetic moments values for Co(II) binuclear complexes.^[22]

Thus the square planar geometry is excluded since it cannot be confirmed by magnetic measurements.

For Ni(II) complexes (3&4), three absorption bands at 10204,15384-16393 and 21276-23809cm⁻¹ were observed in their electronic spectra .

These bands are assigned to $3A2g(F) \rightarrow {}^{3}T_{2}g(F)$ (υ_{1}), ${}^{3}A_{2}g(F) \rightarrow {}^{3}T_{1}g(F)$ (υ_{2}) and ${}^{3}A_{2}g(F) \rightarrow {}^{3}T_{1}g(P)$ (υ_{3}) transitions respectively and are specific for Ni(II) ion in octahedral environment ^[24], which was also supported by the magnetic moments of the binuclear Ni(II) complexes.^[22]

On the other hand the solution spectra of Ni(II) complex (8) of the basic medium also show transitions

that are characteristic for Ni(II) octahedral coordination, because the solution electronic spectra of Ni(II) complexes in the presence of coordinating solvents always give transitions related to octahedral coordination, such result was obtained by other workers^[26,27].

The tetrahedral geometry in the solid state is preposed for the later complex which was confirmed by I.R spectra that indicate the deprotonation of the ligand.

In addition to that the electrical conductance value (Table1) from which we can conclude only one anion is coordinated with each Ni(II) ion in the coordination sphere .

The square planar geometry is excluded according to the magnetic moment value (Table3).

The electronic spectra of Cu(II) complexes (5&6) show a wide band at 14285-14705 cm⁻¹. These bands are characteristic for Cu(II) ion with tetragonal distorted ochtahedral geometry and can be assigned to the combination of two or three transitions ${}^{2}B_{1}g \rightarrow {}^{2}Eg$, ${}^{2}B_{1}g \rightarrow {}^{2}B_{2}g$ and ${}^{2}B_{1}g \rightarrow {}^{2}A_{2}g^{[23]}$.

The electronic absorption spectra of Cu(II) complex (9) in basic medium contain a broad band between 18867-16949 cm⁻¹ assigned to ${}^{2}B_{1}g \rightarrow {}^{2}Eg$ and ${}^{2}B_{1}g \rightarrow {}^{2}A_{1}g$ transitions , indicating the squar planar geometry.^[25]

Conclusion

The macrocycles obtained in the present investigation occurred through formation of two carbon nitrogen double bonds (-C=N-) and two carbon nitrogen single bonds (-C-NH-).

The formation of the later groups is supported by other workers²⁸, showing that the reaction between aliphatic or aromatic amines with C-OH moiety lead to the formation of carbon nitrogen single bond with the elimination of H_2O molecule.

This is analogous with the reaction of dihaloethane with amines that lead to the formation of carbon nitrogen bond with elimination of HX molecule^[11]. In addition to that, our investigation revales that the basic medium binuclear macrocycles could be formed even if 0.5 equivalent of metal salt is used .Hence we can conclude that the nature of macrocycles not only depends on the metal:ligand ratio or the size of the metal ion , but the PH of the reaction medium also

Open Access

has a significant effect on the nature and the coordination properties of the macrocycles.

Table1: Physical properties and analytical data of metal

complexes analysis								
	X	5			Four (calc ateo	ul	0 ⁻³ M mol ⁻¹	
ON.	Complex	Colour	m.p (C°)	% Yeild	%W	%CI	$\Delta_m(1)MF10^{-3}M$ ohm ⁻¹ cm ⁻² mol ⁻¹	
1	$[C0_2LH_4Cl_4]$	Pink	230*	92	12.21 (12.91)	15.00(15.53)	28.7	
2	[C02LH4(N03)4]	Dark pink	240	<u> 9</u>	11.62 (11.56)		14.8	
3	[Ni ₂ LH ₄ Cl ₄]	Bright reen	245*	71	12.45 (12.91)	15.21(15.53)	15.5	
4	$[Ni_{2}LH_{4}(No_{3})_{4}]$	Gray	235*	68	11.64 (11.56)		13.3	
5	[Cu ₂ LH ₄ Cl ₄]	Dark green	159	75	13.43 (13.75)	15.00(15.38)	23.1	
9	$[Cu_{2}LH_{4}(No_{3})_{4}]$	Green ish brown	211*	99	12.01 (12.34)		24.1	
7	$K_2[C_{02}LCl_2]$	Purple	320	08	12.46 (12.88)	7.32(7.64)	75.5	
8	$K_2[Ni_2LCl_2]$	Pale green	291	62	12.25 (12.88)	7.43(7.64)	70.9	

9 Kュ[CuュLCl₂] Dark green	293 81	13.25 13.25 (13.72) 7.22(7.56)	100.3
--------------------------------	-----------	---	-------

decomposition

Table2:Some	selected infrared frequencies (cm-1) of the

metal complexes .									
NO.	$\mathbf{U}_{(\mathbf{NH})}$	AmideI	¹⁰ (C=N) azomethine	vc=c phenyl	vc-o enolic	U(N-N)	ր (NO ₃)	0 ^(M-O)	U(M-N)
1	3224(w)	1674(s)	1606(s)	1568(m)		933(m)		505(w)	440(m)
7	3230(m)	1675(s)	1610(s)	1550(m)		962(m)	1491(s)808(m,sp) 1392 (s)	495(w)	420(w)
e	1)c775	1668 (s)	1618(s)	15665(m)		958(m)		510(w)	440(w)
4	3238(m)	1660(s)	1628(s)	1540(m)		976(m)	1491(s),822(m,sp) 1458 (s)	498(w)	439(w)
S	3224(w)	1674(s)	1606(s)	1568(m)		933(m)		505(w)	418(m)
9	3211(m)	1665 (s)	1620(s)	1552(m)		953(m)	1493(s),808(m,sp) 1450 (s)	519(w)	424(w)
7			1615	1554(m)	1045(s)	970(m)		480(w)	420(m)
8			1610	1550(m)	1034(s)	965(m)		510(w)	430(m)




Table3:Magnetic susceptibility and electronic spectra of the metal complexes.

	the metal complexes.						
Complex	µ _{eff} /two	Electronic spectra cm ⁻¹					
no.	metalion						
1	5.56	318471,29761,26737,18518					
2	6.88	31645,29411,24875,181818					
3	4.36	31,446,28571,26595,23809					
		sh,16393,10204					
4	4.85	31645,29411,26738,21276					
		sh,15384,10204					
5	2.68	31847,29411,26041,14285					
6	2.64	31645,28571,22935,14705					
7	6.12	(31250-26595)br,15384					
8	4.22	31250,29411,26595,23255					
		sh,15384,10204					
9	2.8	(30769-					
		23809)br,18867,16949					
sl	=shoulder	br=broad					

References

- G.Wilkinson , R.D .Gillard ,J.A.MeCleverly(1987). "Comperhensive Coordination Chemistry vol₂ P922 , vol₅ P226 , 230, 231 .
- " 1st ed., Pergamon Press U.K.
- **2.** G.Dospil and J.Schatz , (2001) Synthesis and Characterization of Imidazol-
- Substituted Calx [4] Arenes as Simple Enzyme- Mimics with Acetyl Transferase Activity *Tetrahedron Lett.* 42: P 7837-7840.
- **3.** H.Ugras , I.Basaran, T. Kilic, and U.Cakir , (2006) Synthesis, Complexation and Antifungal,Antibacterial Activity Studies of a New Macrocyclic Schiff Base *J.Hetrocyclic chem.* , 43 P 1679-1684.
- 4. K.Shanker , M.Ashok , P.Muralidhar, R.R. Rohini and U.Ravinder , (2009) Spectro Characterization and Antibacterial Activities of Mn(III) Complexes Containing the Tetradentate aza Schiff Base Ligands. *International Journal of chemistry*. *Tech.Research*, 1:3 P 777-783.
- V.Pawar , S.Joshi and V.Uma , (2010) Synthesis of Macrocyclic Schiff Bases with Vanadium(V) Complexes and their antibacterial and Antioxidant properties *Der Pharmaica Letter*, 2:5 P 139-145.
- **6.** D.Sanhanamakar , S.Vedanyaki and R.Rajavel , (2010) Synthesis, Characterization and Antimicrobial

Activity of Cu(II), Ni(II) and VO(II) Macrocyclic Binuclear Schiff Base Complexes Derived from 3,3⁻ diaminobenzidine with benzyl. *International Journal of inorganic and Bioinorganic Chemistry*, 2:1 P5-10.

- 7. S.Kedy, N.Almhna and F.Kandil, (2010) Synthesis of New Macrocyclic Schiff Base Ligands and Investigation of their Ion Extraction Capability from Aqueous Media *Jordan Journal of chemistry*, 7:1 P73-80.
- 8. W.Alzoubi , F.Kandil and M.K. Chebani ,(2011) Synthesis of Novel Macrocyclic from Schiff Bases Based on Acetylacetone and Terephtaldehyde *Damascus University Journal for BASIC SCIENCE*, 27:1 p 51-64.
- **9.** G.Kumar , S.Devi and R.Johan , (2012) Novel Macrocyclic Complexes Derived from Thiocarbohydrazide and Dicarbonyl Compound *E_Journal of chemistry* 9: P2255-2260.
- **10.**N.H Pilkington R.Robson, (1970) Complexes of Binucleating Ligand *Aust.J.chem* ; 23: P2225-2236.
- **11.**H.Shimakoshi, T.Kai, I.Aritome and Y.Hisaeda , (2002) Synthesis of large Membered Macrocycles having Multiple Hydrogen Bonding Moieties *TetrahedronLetters* 43:P8261-8264.
- B.Sun , J.Ruchen ,H.Chen , Y.Zhong and X. Jun , (2002) Synthesis of Tetra-Schiff base Macrocyclic compound Containing Benzo-12-Crown-4 *Chinese Chemical Letters*, 13:6 P513-514.
- 13. a. R.Das and Knag , (1991) Synthesis, Structure, and electro Chemistry of a Novel Dinickel(II) Complexes *Inorrg.Chem.* 30: P2831-2835.
 b. Bosnich, (1999) Coopertive Bimetalic Redox Reactivity *Inorganic.Chem.*38: issue 11 P2554-2562.
- 14.J.Gao,J.H.Reibenspies, R.A.Zingaro, F.R. Woolley, A.E.Martell and A.Cleafield, (2005) Novel Chiral "Calixsalen" Macrocycle and Chiral Robson- type Macrocyclic Complexes *Inorg. Chem.*44:2 P232-241.
- **15.**S.Ilhan , H.Temel, M.Sunkur and I.Tegin, (2008) Synthesis, Structural Characterization of New Macrocyclic Schiff Base Derived from 1,6-bis (2formylphenyl) hexane and 2,6- diaminopyridine and its Metal Complexes *Indain Journal of chemistry* 47A: P560-564.

- **16.**A.I.Vogel , (1972)" Practical Organic Chemistry " P395 3rd ed. , Longman LTD.London.
- **17.**T.H. Mahmood and A.A.Mohamad , "The second scientific Conference in chemistry" Mosul University (22-23 Nov.2011) P351-364.
- 18.I.J.Sallomi , A.A Abdul Rahman , T.H.Mahmood (2003). Some New Schiff Base Complexes and their Reactions with Hydrogen peroxide , *Mutah Lil-BuhuthWaddirasat*, 18 : 1 P95 -115.
- 19.A.M.AL-Daher, M.J.Mohammed and H.M.AL-Shakrge, (2011). Synthesis and Characterization of Co(II), Ni(II), Cu(II), and Zn(II) Complexes with 2-Furaldehyde 2- Thenoylhydrazone, *Raf.J.Sci.*, 22:(4), P75-84.
- 20.I.J.Sallomi and A.J.Shahen (1998), Complexes of Co(II), Ni(II) and Cu(II) with ortho and para – phenylene diamin derivative, *Polyhedron*, 17:9 P1429-1433.
- 21.K.Nakamoto " (1997), Infrared and Raman spectra of inorganic and coordination compounds " ,P87, 88,273, 5th ed. B , John Wiley , New York.
- **22.**S.Padhye and G.B.Kauffman (1985), Manganeshistidine cluster as a functional center of the water

oxidation complex in photosynthesis, *Coord.Chem.Rev.* 63:P127.

- 23.F.A.Cotton and G.Wilkinson, (1972). " Advanced inorganic chemistry ".P818,915, 3rd ed., John Wiley & Sons, NewYork
- 24.T.H.Mahmood,K.S.AL-Numa and O.M.AL-Ramadane,(2010). Some New Schiff Base Complexes of Benzion and Amino Pyridine, *International Jour.Chem*, 20:1 P61-64.
- **25.**C.Spinu , A.Kriza and L.Spinu , (2001). Studies on N[2-thienylmethylidene]-2-aminothiazole Complexes of Fe(II), Co(II), Ni(II), Cu(II), Zn(II) and Cd(II). *Actachim.Slov.* 48:P257-264.
- **26.**J.B.Wills and D.P.Mellor , (1947). The Magnetic Susceptibility of some Nickel Complexes in Solution, *J.Am.Chem.S* , 69:6P1237-1240.
- 27.T.H.Mahmood , O.M.Al-Ramadany and K.S.Al-Numa , (2006). Some Metal Complexes Benzoinlidene aminophenol and Benzoinlidene benzoic acid with Co(II), Ni(II), and Cu(II) Chlorides Anolgous to The Active Site of Carboxypeptidas, *J.Edu.Sci*, 18:(4) P23-30.
- **28.**Z.W.M.Al-Tuhaffy , M.Sc.Thesis , (1998). university of Mosul.

تحضير وتشخيص معقدات ثنائية النوى لايونات الكوبلت الثنائي والنيكل الثنائي والنحاس الثنائي مع قواعد شيف للحلقة الكبيرة المشتقة من الحامض الهايدرازيني و α – هيدر وكسي كيتون

تماضر حمدون محمود اسراء علي حسين لمى احمد مبارك

E.mail:

الخلاصة:

تم في هذا البحث تحضير معقدات ثنائية النوى المتجانسة لقاعدة شيف الحلقية بواسطة النفاعل التكثيفي [2+2] بين البنزوين والاورثوامينوبنزويل هيدرازيد وبوجود الملح الفلزي في الوسطين المتعادل والقاعدي وقد شخصت المعقدات الناتجة من خلال التقدير الكمي للكلور و المحتوى الفلزي والتوصيل المولاري والدراسات الطيفية ، فضلا عن الدراسات المغناطيسية . وقد اتضح من هذه الدراسات امتلاك المعقدات للصيغ [LH4M2X2] او [LM2X2] المعقدات الوسطين المتعادل والقاعدي على التوالي (حيث LH4 يكند قاعدة شيف الحلقي و (NO-3,Cl=X; Cu+2,Ni+2,Co+2=M)). وكانت معقدات الوسط المتعادل غير الكتروليتية سداسية التتاسق في حين كانت معقدات الوسط القاعدي الكتروليتية بنسبة ٢: رباعية التناسق .